

PAGE 1 OF 6

FMS-324 FRAMERS MODERNTM SERIES U.S. Patent D523,263; D526,805 S; EC Patent 503297; Other Patents Pending. ASSEMBLY INSTRUCTIONS ref# 2006-118, revised 9-11-06

READ ALL INSTRUCTIONS THOROUGHLY BEFORE YOU BEGIN.

CHECK ALL PARTS

- Be certain there are no missing parts.
- Be certain all required tools are available.

REQUIRED TOOLS

- 7/32-inch Hex Drive
- 2 stands/sawhorses
- 2 towels (or something soft) for the seat to rest on to protect the finish

ASSISTANCE REQUIRED

3 people recommended to assemble product
Necessary to handle, fit and secure components
Heavy lifting

All specifications are subject to change. Contact manufacturer for details.

DELIVERY, STORAGE, and HANDLING

- A. <u>Delivery</u>: Deliver products to site in manufacturer's original, unopened containers and packaging. Upon delivery, examine packages immediately to ensure all products are complete and undamaged.
- B. <u>Storage</u>: Store products in a protected, dry area in manufacturer's unopened containers and packaging
- C. <u>Handling</u>: Protect product's finish from damage during handling and installation

INSTALLATION

- A. Clearance for 3/8-inch (9.53mm) anchor bolts (anchor bolts not provided by Victor Stanley, Inc.)
- B. <u>Mounting</u>: It is not recommended to locate anchor bolts until bench is in place. This Victor Stanley, Inc. product must be permanently affixed to the ground. Consult your local codes for regulations.

PROTECTION

A. Protect products prior to installation by having them remain in the manufacturer's packaging and container.

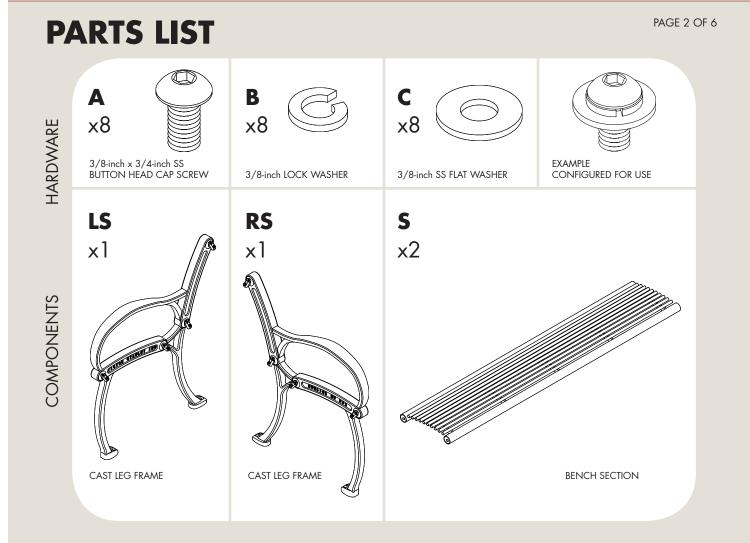
Should you have any problems, please contact Victor Stanley, Inc.

WWW.VICTORSTANLEY.COM





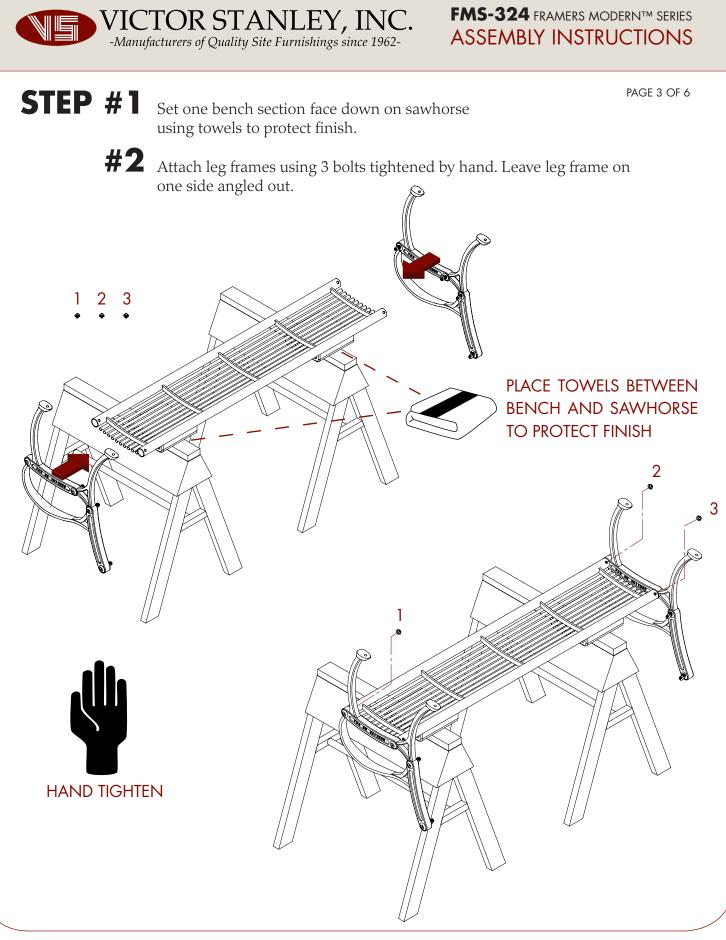
FMS-324 FRAMERS MODERN™ SERIES ASSEMBLY INSTRUCTIONS



TOOLS REQUIRED

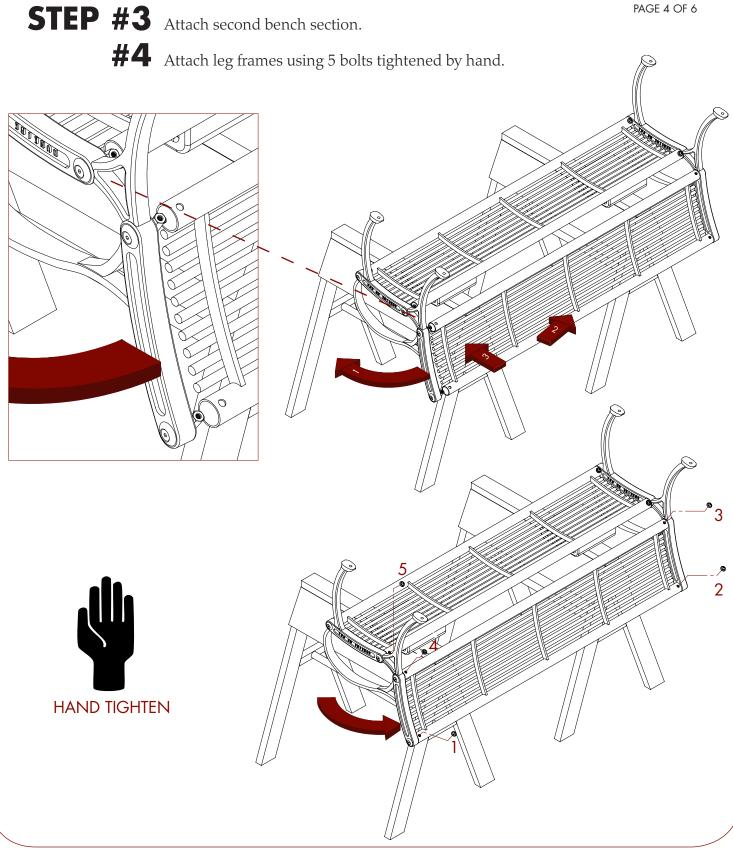


Should you have any problems, please contact Victor Stanley, Inc. **WWW.VICTORSTANLEY.COM** © Copyright 2006 **Victor Stanley, Inc.** All Rights Reserved



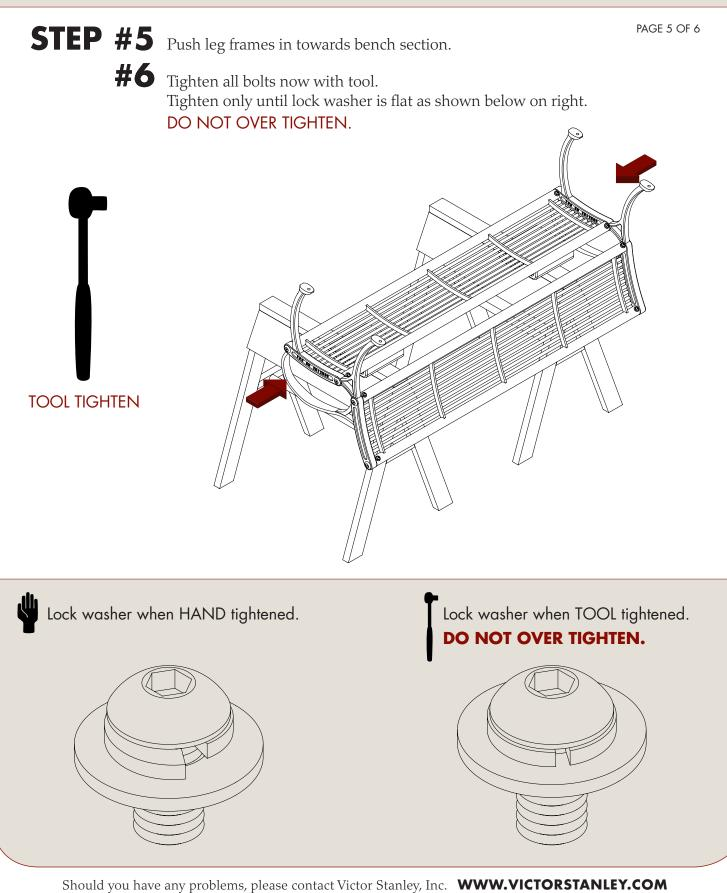


FMS-324 FRAMERS MODERN™ SERIES ASSEMBLY INSTRUCTIONS





FMS-324 FRAMERS MODERN™ SERIES ASSEMBLY INSTRUCTIONS



© Copyright 2006 Victor Stanley, Inc. All Rights Reserved



FMS-324 FRAMERS MODERN™ SERIES ASSEMBLY INSTRUCTIONS

PAGE 6 OF 6 FMS-324 FRAMERS MODERN™ SERIES FINAL PRODUCT Thank you for choosing Victor Stanley, Inc.